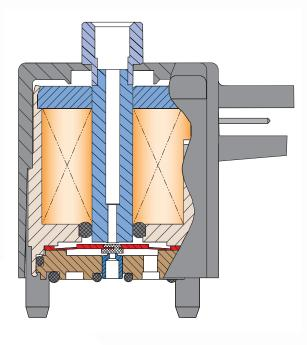
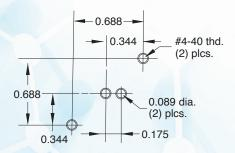
Clippard

ES SERIES ORIGINAL VS. NEW DESIGN COMPARISON

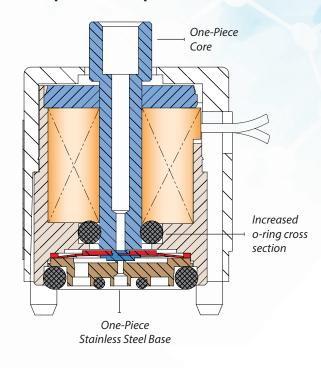
Original



Medium	Clean, dry air and compatible gases (40 micron filter)
Wattage	1 watt at rated voltage
Valve Type	2-Way Bi-Directional or 3-Way Normally- Closed & Universally Ported
Operating Pressure	28" Hg Vac to 105 psig
Voltage Tolerance	90 to 120% of rated voltage
Response Time	5 to 10 ms (nominal)
Voltage	12 VDC or 24 VDC
Ports	Inlet and outlet through manifold 3-Way: Exhaust through top of valve
Material, Seals	Nitrile standard; FKM and EPDM available
More Details	clippard.com/link/es



Improved & Optimized



- The ES Line is now IMPROVED!
- The mounting dimensions are NOT CHANGING.
- The published specifications are NOT CHANGING.
- The o-rings are CHANGING to reduce leak points.
- The manufacturing and assembly processes are CHANGING to provide a better, more efficient valve.
- The exterior color is CHANGING for a cleaner, updated look!
- The mounting screws are CHANGING from Phillips to Torx.











